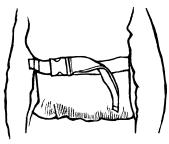


Transfer belt is positioned snugly around client's waist:





Correct position Normal use

Use here only if client has colostomy bag or is pregnant.

Transfer belt used for transfer and/or walking:



Client moves hips forward in chair.





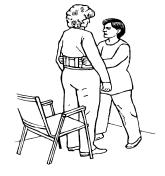
OR



Care provider puts T. belt around waist and encourages client to push down on armrests of chair.




Care provider grasps loops, pulls and holds client towards self. Care provider stands up drawing client up into standing position.





USE OF A TRANSFER BELT FOR ASSISTED WALKING

Transfer belt used for transfer and/or walking continued...



Upon standing, belt will need to be tightened.

PLEASE REMOVE TRANSFER BELT AFTER TRANSFER OR WALK.

DO NOT:

